
Debugging cables

1. Overall of all cables



2. RJ45 and RJ11 cables



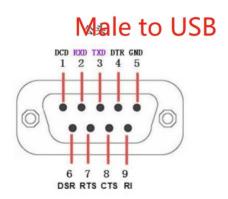
3. USB-RS232 cables.

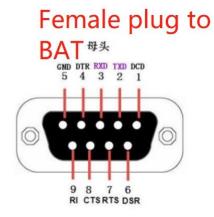


4. Connection between USB-RS232 and RJ11/RJ45



Please refer to the definition of DB9, they're female and male plug. Just make sure pin sequence of battery can match female plug.





## Definition of RJ45 Port Pin

	R\$232	RS485	CAN	No.
12345	100			1
12393			GND	2
<u> </u>	TX	1000	1 <u></u>	3
			CANH	4
RJ45 F			CANL	5
12	RX			6
		RS485A		7
		RS485B		8
6 8				

## Change RJ11 to RJ45 cable (press a new RJ45 crystal head):

Green to Pin 3, white to Pin 6, Red to Pin 8 (GND)